

2023

COMMUNITY ASSESSMENT

FOR PORTAGE LA PRAIRIE



LAND ACKNOWLEDGMENT


The Community Foundation of Portage and District acknowledges that we live, work and serve on Treaty 1 Territory and that the land on which we gather is in the traditional territory of Anishinaabe, Cree, Ojibway, Oji-Cree, Dakota and Dene Peoples, and the homeland of the Red River Metis.

We respect the treaties that were made on these territories, we acknowledge the harms and the mistakes of the past, and we dedicate ourselves to move forward in partnership with Indigenous Communities in the spirit of reconciliation and collaboration.

This report is prepared for the sole use of The Community Foundation of Portage and District. No representations of any kind are made by Urban Systems Ltd. or its employees to any party with whom Urban Systems Ltd. does not have a contract. © 2023 URBANSYSTEMS®.

While the Information is considered to be true and correct at the date of publication, changes in circumstances after the time of publication may impact the accuracy of the Information. While the Information contained in this site has been presented with all due care, USL does not warrant or represent that the Information is free from errors or omission.

Cover Image source: Yvette Cuthbert





A Message from our Executive Director

Project Background	1
Key Findings	1
Opportunities for Improvement	4
Sustainable Development Goals	5
Our Community	7
Our Strengths	9
Our Challenges	10
Economics and Income	11
Arts and Culture	15
Education and Childcare	17
Environment	21
Health and Wellbeing	27
Recreation	33
Housing	35
Indigenous Reconciliation	39
Community Inclusion	41
Crime and Safety	45
Civic Engagement	47





A MESSAGE FROM OUR EXECUTIVE DIRECTOR

The Community Foundation of Portage and District (CFPD) is a public foundation serving the charitable needs of donors and grant-seekers in the City and Rural Municipality of Portage la Prairie. In order to better understand the needs of our community now and into the future, CFPD

- with the support of our partners in the community
- has co-ordinated the preparation of this Community
 Assessment to provide a snapshot of the opportunities
 and challenges present in our community. The Community
 Assessment can also provide a benchmark by which we can measure our progress.

On behalf of the Board and Staff of the Community Foundation of Portage and District, we sincerely appreciate the time and effort of all community members involved in the preparation of this report as well as the efforts of everyone involved in making our community a better place to live, work and play, now and forever.

Kimberly Lavallee

Executive Director

PROJECT BACKGROUND

The Community Foundation of Portage and District is a public foundation serving the charitable needs of donors and grant-seekers alike in the City and RM of Portage la Prairie. The contributions of donors, from all walks of life, are pooled into permanent, income-earning Endowment Funds, which continue to grow in order to provide funding for local community priorities for many years to come.

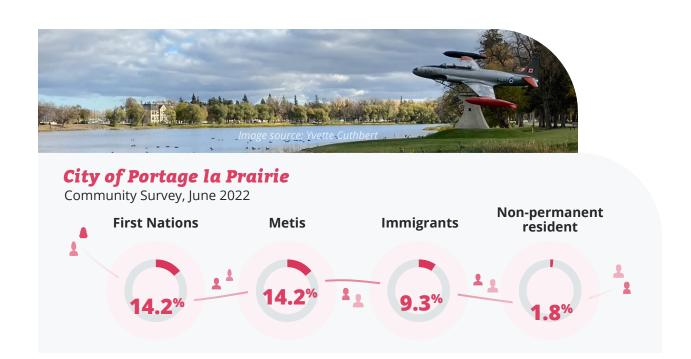
To better understand and further the needs of the community, the Community Foundation of Portage and District, in partnership with the Portage la Prairie Regional Library and the Portage la Prairie Community Revitalization Corporation developed this community assessment. The purpose of the assessment was to use local knowledge to measure the vitality of the community and support action towards improving the collective quality of life. Local data was gathered through a variety of sources to support evidence-based, locally-relevant solutions to improve the quality of life at the community level.

KEY FINDINGS

A Community of Many Strengths

Community members and stakeholders identified many positive things to celebrate about Portage, including the community's cultural diversity. Indigenous culture is a key component of this. As of 2021, nearly a third of the City and one-fifth of the Rural Municipality's population identified as Indigenous. Of these, half of the City's Indigenous residents identified as First Nations and half as Metis. In 2019, the Portage Community Revitalization Corporation conducted an Urban Indigenous Study and collected responses from 386 First Nations and Metis residents living in or near the City. Three-quarters of these respondents felt that Portage was a welcoming and friendly city for Indigenous people, while 69 percent felt that relationships between Indigenous and non-Indigenous people in Portage were improving.

There are also many newcomers in Portage that add to the cultural diversity of the community. As of 2021, 11 percent of City residents were immigrants or non-permanent residents from many countries, including the Philippines, India, the United Kingdom, Nigeria, and Pakistan. In 2020, the Portage Local Immigration Partnership surveyed 67 newcomers about their experiences in Portage. Roughly 93 percent of these respondents said Portage provided educational opportunities for newcomers. One example is the Portage Learning and Literacy Centre (PLLC), a nonprofit that provides settlement services, adult education, and language training for newcomers. These newcomers share their cultures and languages with the community, adding to the diversity of Portage.



In June of 2022, a survey was conducted within Portage la Prairie from 695 respondents to gather the opinions of residents on topics related to their community. Residents indicated that they feel included in Portage and think that the strong sense of community is worth celebrating. In the survey, respondents were asked whether they agreed with the statement "I feel welcome and like I belong in Portage." Over 62 percent of respondents said they agreed or strongly agreed with the sentiment, indicating a strong sense of community among residents. When asked what Portage should celebrate, one respondent said, "The people in the community and their caring thoughtful ways they demonstrate that they care and are willing to help other people in need." Another said, "Portage is a wonderful caring community with many hard working residents." A third respondent said "It's a caring community. Lots of goodwill and volunteers." Many stakeholders highlighted this strong sense of community among residents.

I feel welcome and like I belong in Portage.

Strongly agree	18%
Agree	45 %
Neutral	28 %
Disagree	8%
Strongly disagree	8%
Community Survey, June 2	2022

Perception of Parks and Green space

Excellent ----- 24%

Good ----- 48%

Average ----- 22%

Below Average ----- 5%


Poor ----- 1%

Community Survey, June 2022

Another strength that community members highlighted was Portage's natural environment and local parks. There are several parks in or near the City of Portage. These include Island Park (featuring Splash Island Waterpark), Rotary Republic Park, Beaver Stadium, Delta Beach Campground, Yellow Quill Provincial Park, and Portage Spillway Provincial Park. Community members rated these parks highly, with nearly a quarter of survey respondents saying they were excellent. Roughly half of respondents said they were good quality. Survey respondents were also asked to rank the best things about Portage. The third and fifth responses were parks and the natural environment. When asked for details, one person said, "Beautiful spaces... parks, green spaces, Crescent Lake." Another said, "Our beautiful lake and park."



Finally, residents also emphasized the relative affordability of Portage la Prairie compared to larger urban centres. As of 2021, the average value of residential dwellings was \$243,800 in the City and \$292,800 in the Rural Municipality. This is more affordable than the City of Winnipeg, where the average median dwelling was valued at \$364,000. Similarly, the average rent is more affordable in Portage than Winnipeg. In 2021, the average 2-bedroom apartment rented for \$1,049 in the City of Portage and \$1,317 in the City of Winnipeg. However, it is important to note that Portage was not affordable for all residents.



OPPORTUNITIES FOR IMPROVEMENT

Community members were also asked to identify opportunities for improvement in Portage la Prairie. The region has a higher crime rate per capita than the province overall. The most common type of crimes were property crime violations and criminal code violations. In the community survey, more than half of respondents said they were very concerned about crime, while another third of respondents said they were somewhat concerned. Only 12 percent of respondents said they were unconcerned or neutral about crime in Portage. In the same survey, half of respondents also reported feeling somewhat unsafe or not safe at all in Portage. This suggests there is a need to enhance community safety in Portage.

Another challenge that community members identified is poverty. As of 2021, more than 15 percent of City residents, including nearly 22 percent of youth, were living in poverty based on the low-income measure after tax (LIM-AT). Within the RM, roughly 8 percent of residents were living in poverty. In the same year, 15 percent of survey respondents said they experienced food insecurity. More than 40 percent of survey respondents also said they always or often experience stress about their personal finance, while another 37 percent said they sometimes experience this stress. Addressing these challenges will be key to ensuring the long-term vitality of Portage la Prairie.



UNITED NATIONS SUSTAINABLE DEVELOPMENT GOALS

The Sustainable Development Goals are a set of global goals developed by the United Nations that aim to address the major issues facing our world. Along with 192 other countries, Canada has pledged to support these goals, both at home and around the world. Each goal includes several targets and indicators. These goals and targets are incorporated throughout the community assessment to highlight how Portage can help address global challenges at a local scale.





GOAL 1

End poverty in all its forms everywhere

Page: 11



GOAL 2

End hunger, achieve food security and improved nutrition and promote sustainable agriculture

Page: 27



GOAL 3

Ensure healthy lives and promote well-being for all at all ages

Page: 27



GOAL 4

Ensure inclusive and quality education for all and promote lifelong learning

Page: 15, 17



GOAL 5

Achieve gender equality and empower all women and girls

Page: 27, 47



GOAL 6

Ensure availability and sustainable management of water and sanitation for all



GOAL 7

Ensure access to affordable, reliable, sustainable and modern energy for all

Page: 21



GOAL 8

Promote inclusive and sustainable economic growth, employment and decent work for all

Page: 11



GOAL 9

Build resilient infrastructure, promote sustainable industrialization and foster innovation



GOAL 10

Reduce inequality within and among countries

Page: 11, 41



GOAL 11

Make cities inclusive, safe, resilient and sustainable Page: 21, 35



GOAL 12

Ensure sustainable consumption and production patterns

Page: 21



GOAL 13

Take urgent action to combat climate change and its impacts Page: 21



GOAL 14

Conserve and sustainably use the oceans, seas and marine resources



GOAL 15

Sustainably manage forests, combat desertification, halt and reverse land degradation, halt biodiversity loss

Page: 21



GOAL 16

Promote just, peaceful and inclusive societies

Page: 45, 47



GOAL 17

Revitalize the global partnership for sustainable development





community and their caring thoughtful ways they demonstrate that they care and are willing to help other people in need.

Population

Statistics Canada, 2021

City **13,468**

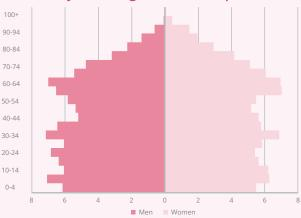
RM **7,064**



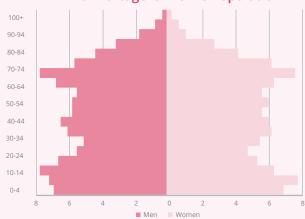
Age Distribution

Statistics Canada, 2021

City of Portage la Prairie Population



RM of Portage la Prairie Population











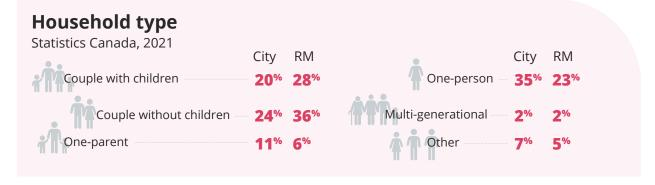


City of Portage la Prairie

RM of Portage la Prairie

Province of Manitoba

Marital status Statistics Canada, 2021 City of Portage la Prairie RM of Portage la Prairie Married 42% Married 57% Living common law 9% Living common law 9% Not married or common law Not married or common law 34%



Religion Statistics Canada, 2021 City of Portage la Prairie			
Christian	52.7%	Sikh	 1.2%
No religion and secular perspectives	42.3%	Muslim	0.6%
Hindu	1.7%	Other	1.5%
RM of Portage la Prairie			
Christian	51.9%	Other	 1.3%
No religion and secular perspectives	46.7%		

OUR STRENGTHS

The best things about Portage

Community Survey, June 2022



1. Friends and family



6. Schools



2. Affordability



7. Diversity of the community



3. Parks



8. Sports and recreation



4. Local businesses



9. Health services



5. Natural environment



10. Sense of belonging





Things to celebrate about Portage (by theme)

Community Survey, June 2022

- Cultural diversity
- Friendliness
- Natural environment
- Sense of community
- Local businesses
- Indigenous culture
- · Local heritage
- Affordability
- Local parks

66

Small town feel

When the community needs something, the people rise up to the challenge.

OUR CHALLENGES

Most pressing challenges

Community Survey, June 2022



1. Alcohol and substance abuse



5. Housing



2. Safety and crime



6. Transportation



3. Poverty



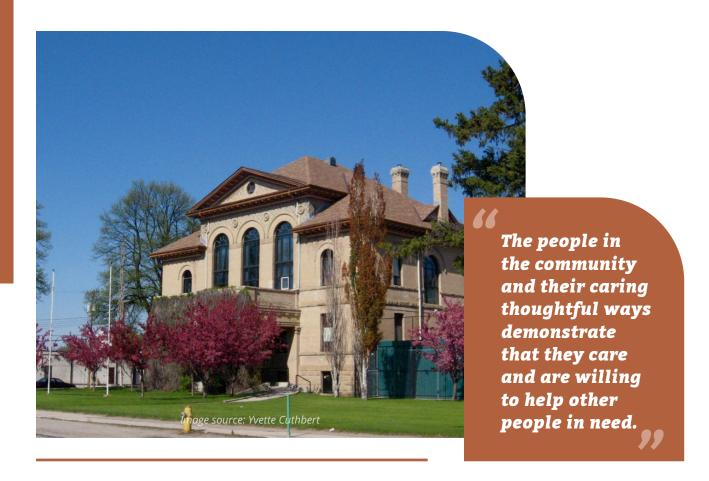
7. Racism



4. Mental illness



8. Childcare



SUSTAINABLE DEVELOPMENT GOAL TARGETS

TARGET

1-2

Reduce at least by half the proportion of men, women and children of all ages living in poverty in all its dimensions according to national definitions

Promote development-oriented policies that support productive activities, decent job creation, entrepreneurship, creativity and innovation, and encourage the formalization and growth of micro-, small- and medium-sized enterprises, including through access to financial services

Achieve full and productive employment and decent work for all women and men, including for young people and persons with disabilities, and equal pay for work of equal value

Progressively achieve and sustain income growth of the bottom 40 per cent of the population at a rate higher than the national average

Median total income among individuals

Statistics Canada, 2021


City of Portage la Prairie \$39,600

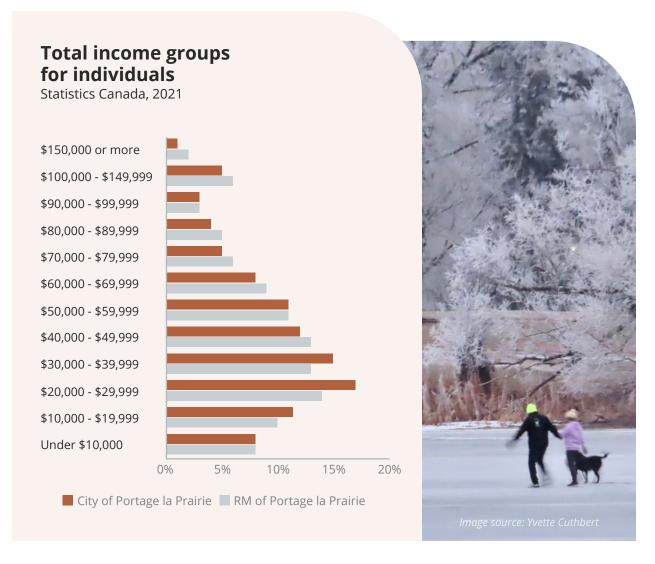
Men \$44,800 Women \$36,000

RM of Portage la Prairie \$44,400

Men \$51,200 Women \$37,600

TARGET 10·1







Work activity

Statistics Canada, 2021

	Did not work	Worked full time, full year	Worked part-time and/or part-year
City ofPortage la Prairie	38%	34.6%	27.4%
RM ofPortage la Prairie	29.5%	40.4%	30.1% TARGET 8.5

Unemployment status

Statistics Canada, 2021

City of Portage la Prairie

7%

RM of Portage la Prairie

5.8%

8.5

TARGET

Number of businesses

Statistics Canada, 2021

City

RM

947

417

ATTATA

Without employees

532

145

With employees

TARGET

8.3

Sectors with most businesses

Statistics Canada, 2021



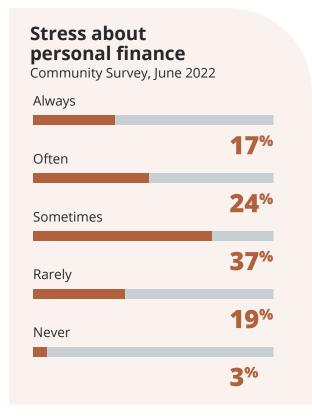
Agriculture, forestry, fishing, and hunting



Construction



Real estate and rental and leasing



Prevalence of low-income

(based on Low-income measure, after tax) Statistics Canada, 2021

City of Portage la Prairie

Youth (0-17) 21.8%

RM of Portage la Prairie

Youth (0-17) 8.0%

TARGET





SUSTAINABLE DEVELOPMENT GOAL TARGETS

TARGET 4.7

Ensure that all learners acquire the knowledge and skills needed to promote sustainable development, including, among others, through education for sustainable development and sustainable lifestyles, human rights, gender equality, promotion of a culture of peace and non-violence, global citizenship and appreciation of cultural diversity and of culture's contribution to sustainable development

Arts and cultural venues

Prairie Fusions Arts & Entertainment



Fort la Reine Museum



Boss Academy



Whoop and Holler Folk Fest



Arts and culture scene

Community Survey, June 2022

Excellent Good Average 38%

Below average

Poor

2%

Top barriers to attending arts and cultural events

Community Survey, June 2022







Scheduling conflicts

Unaware of events

Lack of time





Cost of events

No interest





SUSTAINABLE DEVELOPMENT GOAL TARGETS

TARGET 4.2

Ensure that all girls and boys have access to quality early childhood development, care, and pre-primary education so that they are ready for primary education

TARGET 4.3

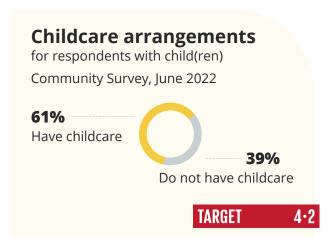
Ensure equal access for all women and men to affordable and quality technical, vocational, and tertiary education, including university

TARGET 4.4

Substantially increase the number of youth and adults who have relevant skills, including technical and vocational skills, for employment, decent jobs, and entrepreneurship

TARGET 4.7

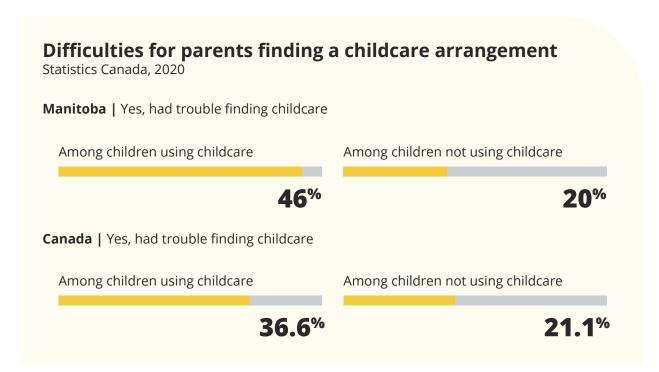
Ensure that all learners acquire the knowledge and skills needed to promote sustainable development, including, among others, through education for sustainable development and sustainable lifestyles, human rights, gender equality, promotion of a culture of peace and non-violence, global citizenship and appreciation of cultural diversity and of culture's contribution to sustainable development

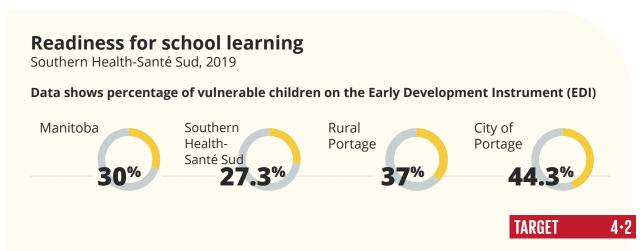


Respondents reported having trouble finding

Community Survey, June 2022

- 1. Affordable care
- 2. Care that fits their work schedule
- 3. Before/after school care
- 4. Licensed/qualified care





Quality of education

Community Survey, June 2022



Elementary years and preschool

Excellent	15%
Good	38%
Average	23%



Elementary and middle school

Excellent	14%
Good	39%
Average	24%



High school

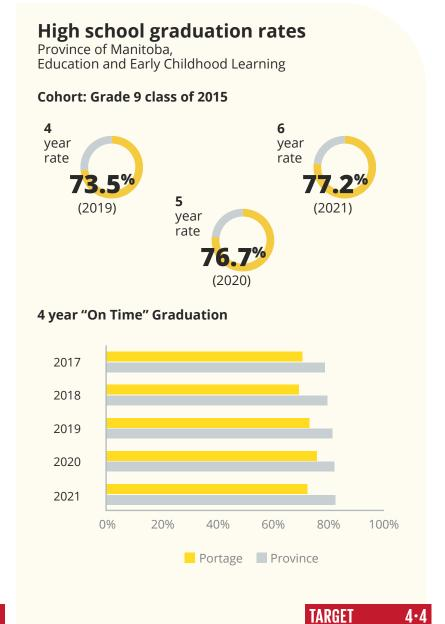
Excellent	10%
Good	30%
Average	25%



Post-secondary

Excellent	3%
Good	24%
Average	21%

TARGET 4.3



Local schools

- Red River College Polytech
- Assiniboine Community College – Portage Campus
- Portage Collegiate Institute
- École Arthur Meighen School
- École Crescentview School
- Fort la Reine School
- La Verendrye School
- North Memorial School
- · Oakville School
- Yellowquill School
- Hutterian Schools

TARGET

4•3

Highest certificate, degree or diploma

Statistics Canada, 2021

City o	f Portag	e la	Prairie
--------	----------	------	----------------

None	13.8%
High school diploma	32.9%
Trades certificate or diploma	8.9%
College certificate or diploma	24.1%
University degree	20.2%

RM of Portage la Prairie

None	13.3%
High school diploma	34.4%
Trades certificate or diploma	9.8%
College certificate or diploma	27.9%
University degree	14.8%

TARGET 4.4



Top fields of study

Statistics Canada, 2021

City of Portage la Prairie



1. Health and related fields



2. Business, management, and public administration



3. Architecture, engineering, and related trades



4. Education



5. Personal, protective, and transportation services

RM of Portage la Prairie



1. Architecture, engineering, and related trades



2. Health and related fields



3. Business, management and public administration



4. Agriculture, natural resources and conservation



5. Education

TARGET

1.7

SUSTAINABLE DEVELOPMENT GOAL TARGETS

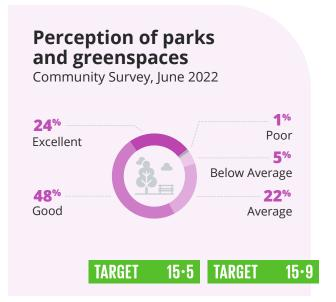
TARGET 7.2	Increase substantially the share of renewable energy in the global energy mix
TARGET 11-2	Provide access to safe, affordable, accessible and sustainable transport systems for all, improving road safety, notably by expanding public transport, with special attention to the needs of those in vulnerable situations, women, children, persons with Disabilities and older persons
TARGET 11.5	Significantly reduce the number of deaths and the number of people affected and substantially decrease the direct economic losses relative to global gross domestic product caused by disasters, including water-related disasters, with a focus on protecting the poor and people in vulnerable situations
TARGET 11-6	Reduce the adverse per capita environmental impact of cities, including by paying special attention to air quality and municipal and other waste management
TARGET 11.7	Provide universal access to safe, inclusive and accessible, green and public spaces, in particular for women and children, older persons and persons with disabilities
TARGET 11·B	Substantially increase the number of cities and human settlements adopting and implementing integrated policies and plans towards inclusion, resource efficiency, mitigation and adaptation to climate change, resilience to disasters, and develop and implement, in line with the Sendai Framework for Disaster Risk Reduction 2015-2030, holistic disaster risk management at all levels
TARGET 12.5	Substantially reduce waste generation through prevention, reduction, recycling and reuse
TARGET 13·1	Strengthen resilience and adaptive capacity to climate-related hazards and natural disasters in all countries
TARGET 13·2	Integrate climate change measures into national policies, strategies and planning
TARGET 13·3	Improve education, awareness-raising and human and institutional capacity on climate change mitigation, adaptation, impact reduction and early warning
TARGET 15.5	Take urgent and significant action to reduce the degradation of natural habitats, halt the loss of biodiversity and, by 2020, protect and prevent the extinction of threatened species
TARGET 15.9	Integrate ecosystem and biodiversity values into national and local planning, development processes, poverty reduction strategies and accounts

Environment

Parks and recreational spaces

- · Stride Place
- Island Park and Crescent Lake / Splash Island Waterpark
- · Rotary Republic Park
- · Beaver Stadium
- · Delta Beach Campground
- Yellowquill Provincial Park
- Portage Spillway Provincial Park

TARGET 11.7





A Cr Pa

8km Crescent Lake Pathway co.

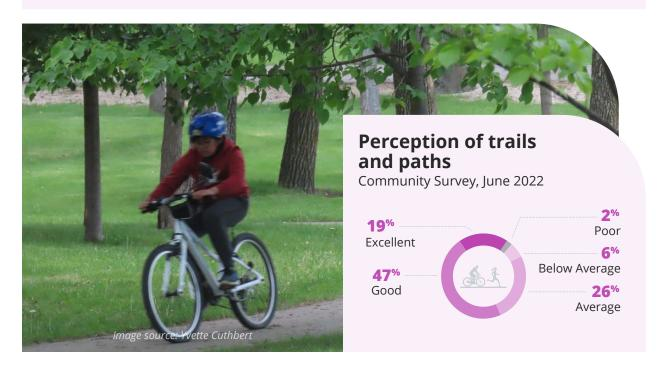
2.5km Fisher Avenue Path



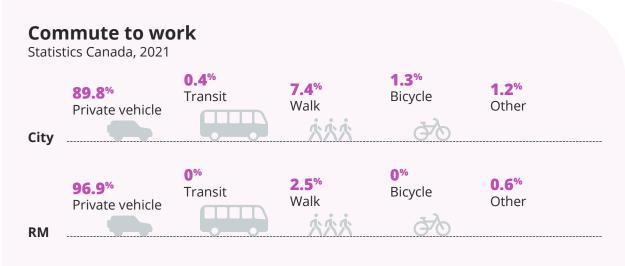
4km Koko Platz / Mellenville Trail System

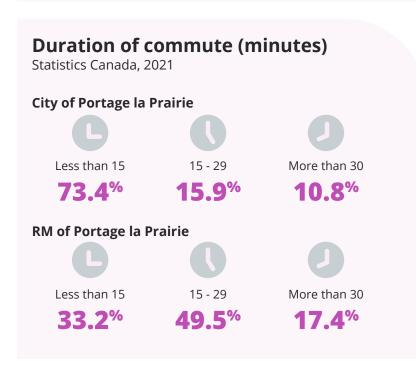
14.5 kilometres of paved pathway

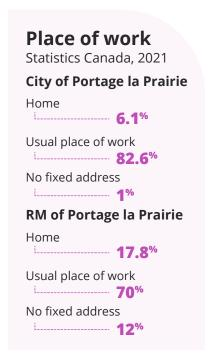
TARGET 11-2











Priorities to improve transportation

Community Survey, June 2022

- **1.** Develop public transit system
- 2. Improve sidewalks
- 3. Improve lighting
- 4. Promote biking and walking
- 5. Improve bike lanes
- **6.** Expand Handi-Van services
- **7.** Promote carpooling

Environmental and conservation participation

Community Survey, June 2022

- **1.** Recycling materials
- 2. Reducing waste
- **3.** Reusing materials
- **4.** Buying local food
- **5.** Conserving energy
- **6.** Conserving water
- 7. Compost organic waste

Top environmental concerns

Community Survey, June 2022

Extreme weather events



Very concerned



Somewhat concerned

Landfill waste / litter



Very concerned



Somewhat concerned

Climate Change



Very concerned



Somewhat concerned

Water pollution



Very concerned



Somewhat concerned

TARGET

11.5

TARGET

11 · B

TARGET

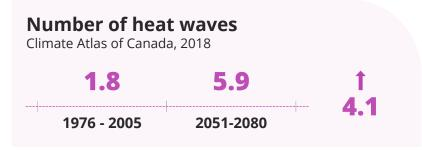
13•1



Climate Change

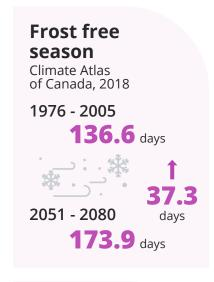


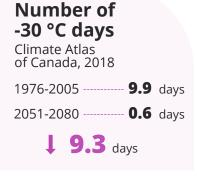






Summer precipitation Climate Atlas of Canada, 2018 1976 - 2005 215 mm 2051 - 2080 208 mm











Climate Atlas of Canada, 2018

1976-2005

77.2 days

2051-2080

40.0 days

1 37.2 days

Greenhouse gas emissions

Municipal Energy and Emissions Database, 2018

City of Portage la Prairie

138,100 tCO₂e (tonnes of carbon dioxide)

10.4 tCO₂e per capita

RM of Portage la Prairie

235,213 tCO,e (tonnes of carbon dioxide)

33.7 tCO₂e per capita

TARGET

13.2

TARGET

Energy

Municipal Energy and Emissions Database, 2018

City of Portage la Prairie

Total annual energy consumption

2,731,397 GJ

Energy consumption per capita

205.3 GJ

RM of Portage la Prairie


Total annual energy consumption

4,181,898 GJ

Energy consumption per capita

599.6 GJ

TARGET



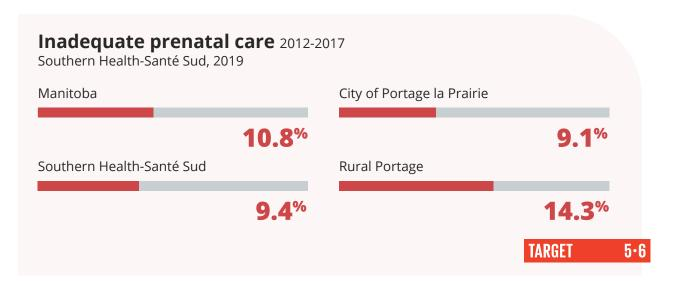
SUSTAINABLE DEVELOPMENT GOAL TARGETS

End hunger and ensure access by all people, in particular the poor and people in vulnerable situations, including infants, to safe, nutritious and sufficient food all year round

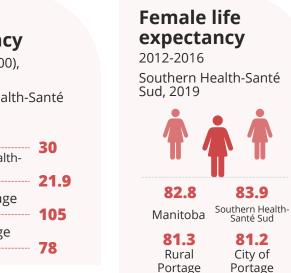
TARGET 3.5 Strengthen the prevention and treatment of substance abuse, including narcotic drug abuse and harmful use of alcohol

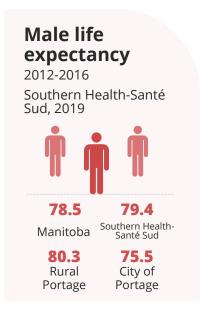
Ensure universal access to sexual and reproductive health and reproductive rights as agreed in accordance with the Programme of Action of the International Conference on Population and Development and the Beijing Platform for Action and the outcome documents of their review conferences

TARGET

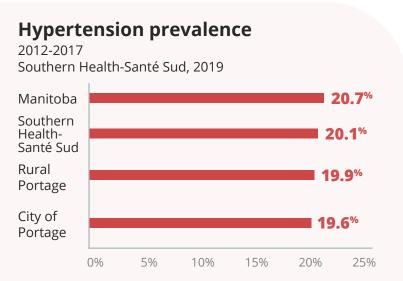








Addiction rate/substance use disorders 2010-2014 Southern Health-Santé Sud, 2019 Manitoba 5.9% Southern Health-Santé Sud City of Portage 6.8% Rural Portage 5.6% TARGET 3.5



Heart attack incidence rate

2012-2016

Southern Health-Santé Sud, 2019

3.2

5.9

Manitoba

Rural Portage

3,6

5.0

Southern Health-Santé Sud

City of Portage

Stroke rate

2012-2016

Southern Health-Santé Sud, 2019

2.5

2.7

Manitoba

Rural Portage

2.3

2.8

Southern Health-Santé Sud

City of Portage

Diabetes incidence

2014-2017

Southern Health-Santé Sud, 2019

0.80

0.89

Manitoba

City of Portage

0.66

1.14

Southern Health-Santé Sud

Rural Portage

Diabetes prevalence

2014-2017

Southern Health-Santé Sud, 2019

8.6

8.8

Manitoba

City of Portage

7.3

11.3

Southern Health-Santé Sud

Rural Portage

Mental health / mood and anxiety disorders

2010-2015

Southern Health-Santé Sud, 2019



17.7%






Manitoba

Southern Health-Santé Sud

City of Portage

Rural Portage



Asthma prevalence for children

2015-2017

Southern Health-Santé Sud, 2019

Manitoba

15.1% Southern Health-Santé Sud

11.4% City of Portage

Rural Portage



Home care prevalence

2013-2015

Southern Health-Santé Sud, 2019



Manitoba

City of Portage



Southern Health-Santé Sud

Rural Portage

Use of physicians and nurse practitioners

2016-2017

Southern Health-Santé Sud, 2019



Manitoba

City of Portage



Southern Health-Santé Sud

Rural Portage

Have a family doctor Community Survey, June 2022

No, currently looking ------

No, not looking -----



Physical activity

2015-2016

Southern Health-Santé Sud, 2019

Southern Health RHA

active

inactive

moderately active

Manitoba

active







Quality of lifeCommunity Survey,
June 2022

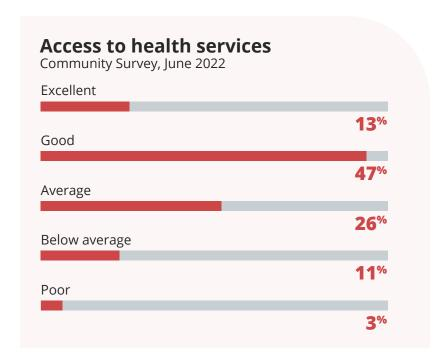
Excellent ----- 14% Good ----- 45% Average ---- 34% Below average ---- 7% Poor ----- 1%

Self reported health

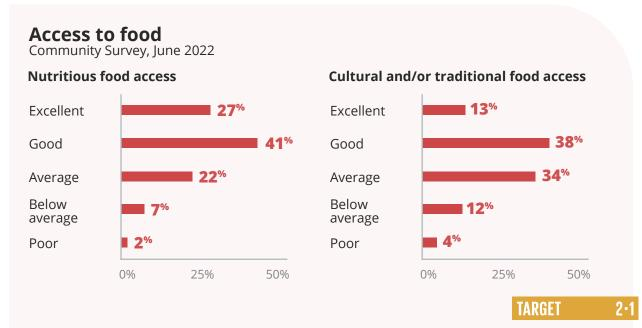
Community Survey, June 2022

Physical health	Mental health
Excellent 12 %	Excellent 11 %
Good 50 %	Good 47 %
Average 28%	Average 29%
Below average 9%	Below average 10%
Poor 1%	Poor 12 %















Participation in recreational activities

Community Survey, June 2022



1. Swimming



6. Curling



11. Volleyball



2. Golf



7. Creative Arts



12. Gymnastics



3. Soccer



8. Dance



13. Martial Arts



4. Baseball



9. Music



14. Ringette



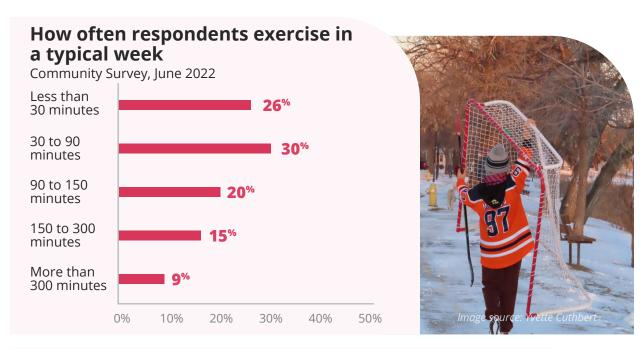
5. Hockey

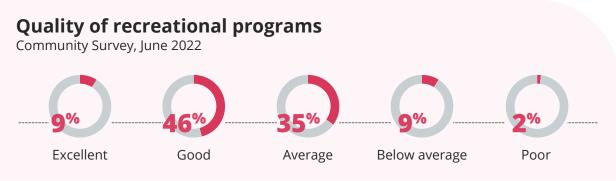


10. Basketball




15. Acting/Theatre









TARGET

11-1

Ensure access for all to adequate, safe, and affordable housing and basic services and upgrade slums

Total private dwellings

Statistics Canada, 2021

City of **Portage la Prairie**

RM of **Portage la Prairie**

2456

Average household size

Statistics Canada, 2021

City of Portage la Prairie

people



RM of **Portage la Prairie**

> 2.5 people



Suitable housing

Statistics Canada, 2021

City of Portage la Prairie



suitable

RM of Portage la Prairie

suitable

Dwelling type

Statistics Canada, 2021



house







City

9%

RM



City

RM



Apartment

Other

2%

Housing condition

Statistics Canada, 2021

Semi-detached

or row house

City of Portage la Prairie



adequate

RM of Portage la Prairie







Affordable Housing

Statistics Canada, 2021

83%

affordable

City of Portage la Prairie \$ 5

92%

affordable

RM of Portage la Prairie



Core housing need

Statistics Canada, 2021

City of Portage la Prairie

In core need

RM of Portage la Prairie

8%

In core need

2%

TARGET

Real Estate Prices

Brandon Real Estate Board

Average Price, 2021

\$ \$

\$225,242

City of Portage la Prairie



\$239,433

RM of Portage la Prairie

Median Price, 2021

Tenure Statistics Canada, 2021

City RM

65% 83%

Rent 35% 17%

\$210,250

City of Portage la Prairie

(\$) (S)

\$256,250

RM of Portage la Prairie

New housing construction

Canada Mortgage and Housing Corporation, 2021 (City of Portage la Prairie)







149 Completions




Average rent

Canada Mortgage and Housing Corporation, 2021









Vacancy rate for rentals

Canada Mortgage and Housing Corporation, 2021



Top housing issues in Portage

Community Survey, June 2022

- 1. High cost of renting
- 2. High cost of buying a home
- **3.** Homes in need of maintenance repair
- 4. Lack of supportive housing
- **5.** Low availability of rentals
- **6.** Lack of downsizing options for seniors

Forms of housing missing in Portage

Community Survey, June 2022

- **1.** Emergency housing and homeless shelters
- 2. Assisted living facilities
- **3.** Single-detached homes
- **4.** Duplexes, rowhouses, and townhouses
- **5.** Cooperative Housing
- **6.** Small apartment buildings



Portage Community Revitalization Corporation, 2019

75%

of respondents feel that Portage is a welcoming and friendly city for Urban Indigenous People

69%

felt that relationships between Indigenous and Non-Indigenous people in Portage were improving

36%

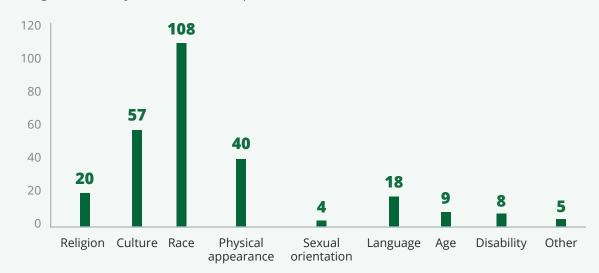
of respondents said they had experienced discrimination in the previous six months

92%

of respondents think there needs to be more education on the Truth and Reconciliation Commission of Canada Calls to Action in Portage

Types of discrimination experienced

Portage Community Revitalization Corporation, 2019



Indigenous Population

Statistics Canada, 2021

City | 29.1% of population





Multiple Indigenous Response

0.5%

Rural Municipality | 19.3% of population





Does Portage, as a community, support reconciliation?

Community Survey, June 2022

Very supportive ---- 15%

Supportive ----- **65%**

Not supportive ----- 16%

Not supportive at all 4%

Portage la Prairie Residential School

Closed in 1975



70%

of respondents did not think there are enough cultural spaces in Portage where Indigenous and non-Indigenous people can learn, practice, and celebrate traditional cultural activities

Portage Community Revitalization Corporation, 2019

Actions that support reconciliation

Community Survey, June 2022

- **1.** Support initiatives that foster relationships between Indigenous and non-Indigenous residents
- 2. Work to address systemic racism
- 3. Celebrate Indigenous arts and culture
- **4.** Improve relationships with Indigenous organizations
- **5.** Provide Indigenous education to residents and staff
- **6.** Increase services and supports for Indigenous residents
- **7.** Increase Indigenous representation municipal boards and committees





TARGET 10-2 Empower and promote the social, economic and political inclusion of all, irrespective of age, sex, disability, race, ethnicity, origin, religion or economic or other status

Ensure equal opportunity and reduce inequalities of outcome, including by eliminating discriminatory laws, policies and practices and promoting appropriate legislation, policies and action in this regard

Facilitate orderly, safe, regular and responsible migration and mobility of people, including through the implementation of planned and well-managed migration policies

Immigration status

Statistics Canada, 2021

City of Portage la Prairie

Non-immigrant **89%**

Immigrants ———— 9.3%

Non-permanent resident _____ 1.8%

RM of Portage la Prairie

Non-immigrant **94.9%**

Immigrants 4.9%

Non-permanent resident **0.2%**

TARGET 10.7

Generation status

Statistics Canada, 2021

City of Portage la Prairie

11.8%

Second Generation **10.2%**

Third Generation — 78%

RM of Portage la Prairie

First Generation	6%

Second Generation ———— 9.5%

Third Generation 84.6%

Period of immigration

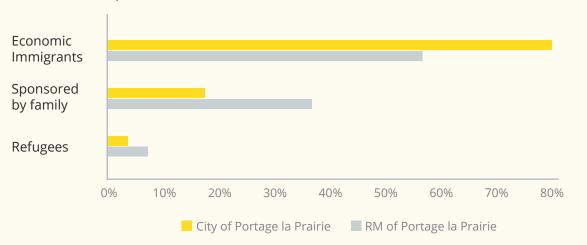
Statistics Canada, 2021

City of Portage Ia Prairie	13%	5%	4%	16%	20%	42%
	Before	1980	1991	2001	2011	2016
RM of Portage la Prairie	1980	1990	2000	2010	2015	2021
ia i i ali ie	23%	15%	11%	17 %	13%	19%









Top selected places of birth for the immigrant population

Statistics Canada, 2021

City of Portage la Prairie

RM of Portage la Prairie



Philippines



United Kingdom



India



Germany



United Kingdom



United States of America

Knowledge of official languages

Statistics Canada, 2021

City of Portage la Prairie

English ---99.7%

5.5% French

RM of Portage la Prairie

English -----100%

7.1% French -----

Top languages spoken at home (besides English)

Statistics Canada, 2021

City of Portage la Prairie

- Tagalog
- Punjabi
- Spanish
- Malayalam
- Gujarati

RM of Portage la Prairie

- German
- Spanish
- French

Does Portage, as a community, support newcomers?

Community Survey, June 2022











Not supportive

52%

of newcomers were unable to find employment related to their profession

Portage Local Immigration Partnership, 2020

94%

of newcomers said Portage provided educational opportunities for newcomers

Portage Local Immigration Partnership, 2020

Actions to support newcomers

Community Survey, June 2022

- **1.** Increase learning opportunities for English as an additional language
- **2.** Provide support for professional accreditation for foreign credentials
- **3.** Offer more culturally-appropriate programs and services
- **4.** Increase job opportunities for newcomers

How respondents rate the level of supports/programs for people who identify as 2SLGBTQ+

Community Survey, June 2022

Very supportive	9%
Supportive	71%
Not supportive	16%
Not supportive at all	4%

TARGET 10.2 TARGET 10.3

Actions needed to support 2SLGBTQ+ community members

Community Survey, June 2022

- **1.** Provide education and awareness to residents and staff on 2SLGBTQ+ history, issues, and experiences
- **2.** Increase services and supports for 2SLGBTQ+ residents
- **3.** Support and invest in Pride initiatives
- **4.** Increase 2SLGBTQ+ representation municipal boards

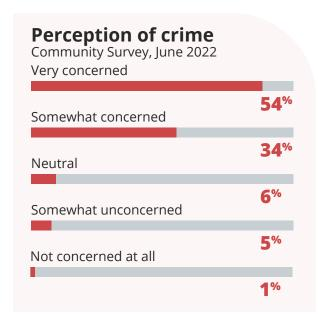


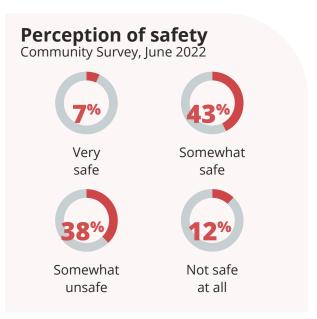


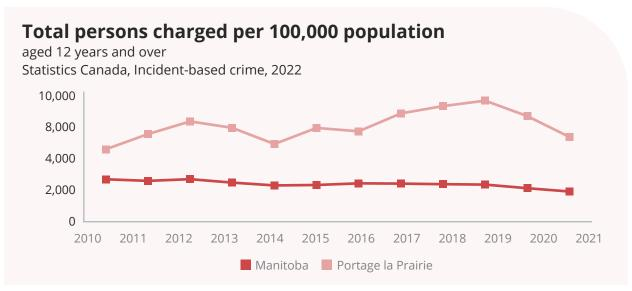
16.1

Significantly reduce all forms of violence and related death rates everywhere

Crime data Statistics Canada, 2021		
Total violent Criminal Code incidents	Total other Criminal Code	
Total property crime violations 1,148	Total drug violations 110	
Total other Criminal 1,082 Code violations	Youth Criminal Justice Act ———— 2	
Total impaired driving 51	Total other Federal statutes 11	
	TARGET 16	6·1









TARGET 5.5

Ensure women's full and effective participation and equal opportunities for leadership at all levels of decision-making in political, economic and public life

TARGET 16.7

Ensure responsive, inclusive, participatory and representative decision-making at all levels

Volunteering Community Survey, June 2022

Several times a week

Once a week

Once a month

Once a year

I do not volunteer

Participation in local organizations Community Survey, June 2022

Neighbourhood, civic, or community association	25 %	Cultural or educational group	17 %
Religious-affiliated group	22 %	Service club	12 %
School group1	18%	Other	11%
Union or professional association	18%	Political party or group	2%



Gender equality in politics

Municipal

City of Portage la Prairie



Mayor *Female*



Councillors 1 female, 5 male

RM of Portage la Prairie



Reeve *Male*



Councillors 0 female, 7 male

Provincial



Member of the Legislative Assembly, Portage la Prairie Male

Federal



Member of Parliament, Portage-Lisgar Female

TARGET

5.5



The diversity of the community, a feeling that everyone can find a good place to call home where they feel they belong.

Voter turnout Elections Canada, 2021



Federal Election (Portage-Lisgar)

68,241 45,697 / votes / electors on list



Voter turnout

TARGET 16.7

Voter turnout Elections Canada, 2019



Provincial Election (Portage la Prairie)

14,279 electors on list 6,945 votes /



Voter turnout

TARGET

16.7



DATA SOURCES

Community Survey

- Online survey conducted between June 6 – 27, 2022
- 695 respondents

Secondary Data Sources

- Statistics Canada
- Province of Manitoba
- Southern Health-Santé Sud
- Canada Mortgage and Housing Corporation
- Portage la Prairie Community Revitalization Corporation
- · Climate Atlas of Canada
- City of Portage
- RM of Portage
- Municipal Energy and Emissions Database

Focus Group Attendees

- Portage la Prairie & District Chamber of Commerce
- United Way Central Plains
- Portage District General Hospital Foundation
- Prairie Fusion Arts & Entertainment
- Portage Terriers
- · Family Resource Centre
- · Fort la Reine Museum
- · Big Brothers Big Sisters of Central Plains
- Portage la Prairie Regional Library
- Portage Services for Seniors
- Portage la Prairie Community Revitalization Corporation
- · Herman Prior Activity Centre
- Prairie Harbour



2023 COMMUNITY ASSESSMENT

FOR PORTAGE LA PRAIRIE

